

Teollisuuden Voima Oyj Interim Report January–September 2009

Teollisuuden Voima Oyj's Interim Report 1 January–30 September 2009

The electricity production of Teollisuuden Voima Oyj continued reliably. In the Olkiluoto 3 project, the rooftop height of the reactor building was reached. TVO's application for the decision in principle with the necessary statements regarding Olkiluoto 4 is, according to TVO's opinion, ready for decision.

Operating Environment

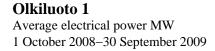
During the first half of the year the use of electricity in Finland decreased by 9.8% compared to the corresponding period of the previous year.

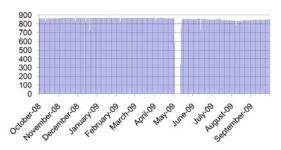
Nuclear Power

Olkiluoto 1 and Olkiluoto 2

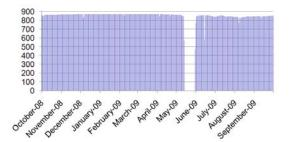
The electricity production of the Olkiluoto power plant units, Olkiluoto 1 (OL1) and Olkiluoto 2 (OL2) from 1 January to 30 September 2009 was 10,653 (1 January–30 September 2008: 10,571) GWh. The total capacity factor was 94.7 (93.6)%.

The plant units operated safely and reliably during the period under review. OL1's net production was 5,405 (5,166) GWh and the capacity factor 96.1 (91.5)%. OL2's net production was 5,248 (5,405) GWh and the capacity factor 93.2 (95.7)%.





Olkiluoto 2 Average electrical power MW 1 October 2008–30 September 2009



Annual Outages

The 2009 annual outages of the Olkiluoto nuclear power plant were completed on 30 May. The inspections proved the both power plant units to be in safe and reliable condition for the next operation cycle.

The short refuelling outage for OL1 lasted about eight days. Other works included, in addition to refuelling, maintenance of one of the recirculation pumps and inspections of the reactor internals and one low-pressure turbine.

The service outage at OL2 lasted about sixteen and a half days. In addition to refuelling, other major works included e.g. replacement of a cooling system valve of the shutdown reactor and inspections of two low-pressure turbines.

A new outage building was taken into use.

Besides TVO's own personnel there was a peak of about 800 external outage workers.

Olkiluoto 3

The nuclear power plant unit Olkiluoto 3 (OL3), currently under construction, was commissioned as a turnkey project from the consortium (referred to as the supplier) formed by AREVA NP GmbH, AREVA NP SAS and Siemens AG. Originally the commercial electricity production was scheduled to start at the end of April 2009. The completion of the plant unit, however, has been delayed and, according to the schedule given by the supplier, the commercial start-up will be postponed until June 2012. (See "Events After the Period Under Review".) TVO has commissioned the unit as a fixed-priced turnkey project and the supplier has the responsibility for the time schedule.

The design of the OL3 continued, along with the processing of documents by the authorities, the construction work and the manufacturing and installation of equipment. The dome part, or roof, of the steel liner that ensures the gas-tightness of the containment building was lifted into place. Equipment and component deliveries to Olkiluoto continued. Manufacture of the other main components, such as four steam generators and the pressurizer continued in France.

Installations at the turbine island continued.

The arbitration proceedings initiated in 2008 concerning the delay of the plant unit and the ensuing costs incurred by the delay as well as the cost of a technically resolved issue connected with the construction work, continued. The arbitration proceedings may continue for several years.

The workforce at the site at the end of the period under review was about 4,200. The safety level at the site remained good.

All the realised costs of the OL3 project that can be recognized in cost of the asset have been booked as property, plant and equipment on the Group balance sheet.

Olkiluoto 4 Project

In spring 2008, TVO submitted an application to the Finnish Government for a decision in principle for the construction of a fourth nuclear power plant unit (OL4) at Olkiluoto.

The Ministry of Employment and the Economy (TEM) has received all the statements necessary for the handling of the application. TVO has filed with TEM its answer regarding the statements. The statement by the Eurajoki municipality is legally valid. TVO's application for the decision in principle is, according to TVO's opinion completely ready for decision.

Feasibility studies with plant suppliers continued. The studies have been extended from safety and licensing to constructability, project implementation and power plant engineering.

According to the preliminary safety assessment of STUK, the Radiation and Nuclear Safety Authority in Finland, regarding the OL4 project, all the plant alternatives presented by TVO are feasible and TVO has the capabilities to realise the project according to high safety and quality culture. The Finnish government and parliament are expected to handle TVO's application for a decision in principle in 2010.

Nuclear Fuel

During the period under review, nuclear fuel purchases amounted to EUR 46.1 (47.2) million and the amount consumed to EUR 29.4 (28.0) million.

The nuclear fuel and uranium stock carrying value on 30 September 2009 was EUR 173.7 (30 September 2008: 165.8) million, of which the value of the fuel in the reactors was EUR 72.6 (71.0) million.

Nuclear Waste Management

Posiva Oy, TVO's joint venture company, is responsible for the final disposal of spent nuclear fuel on behalf of its shareholders, TVO and Fortum Power and Heat Oy. The construction work for the ONKALO research facility, which is part of the project for the final disposal repository, continued at Olkiluoto.

In order to cover the costs of nuclear waste management, TVO makes contributions into the Finnish State Nuclear Waste Management Fund. In January 2009, the Ministry of Employment and the Economy set TVO's liability for nuclear waste management at EUR 1,137.6 (1,079.8) million to the end of 2008 and the company's target reserve in the Fund at EUR 1,001.2 (927.7) million. The difference is covered by guarantees.

In March 2009, the Finnish State Nuclear Waste Management Fund confirmed the nuclear waste management fee for 2008 at EUR 32.6 (30.5) million, which was paid into the Fund on 31 March 2009 (31 March 2008).

The liabilities, in the consolidated financial statement, show a nuclear waste management liability of EUR 619.4 (589.7) million, calculated according to international IFRS accounting principles. A corresponding amount, under assets, represents the Company's share in the Finnish State Nuclear Waste Management Fund.

Coal Power

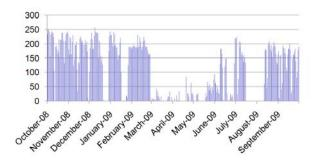
Meri-Pori

The amount of electricity produced by TVO's share at Meri-Pori coal-fired power plant on 1 January–30 September 2009 was 539.9 (436.5) GWh requiring 191.0 (97.3) thousand tons of coal and 443.2 (362.0) thousand tons of carbon dioxide emission rights.

The company's share of the free emission rights for the Meri-Pori coal-fired power plant totalled 1,479.7 thousand tons in 2008–2012. In 2009 the share is 295.9 thousand tons.

TVO's share of Meri-Pori's production

Average electrical power MW 1 October 2008–30 September 2009



Acquisitions of Tangible and Intangible Assets and Shares

Investments during the period under review were EUR 408.0 (493.4) million. Investments of the parent company were EUR 362.3 (488.3) million, of which EUR 320.9 (447.1) million was allocated to the OL3 project.

Preparations for a project to replace the low-pressure turbines and generators in the OL1 and OL2 plant units scheduled for 2010 and 2011 continued.

The carbon dioxide emission rights relinquished to the Energy Market Authority valued at EUR 10.6 (0.1) million. Carbon dioxide emission rights were acquired in 2009, costing EUR 4.5 (7.5) million. The need of carbon dioxide emission rights of the company for the period under review will be covered by the acquired and free emission rights.

Pending Court Cases and Disputes

In December 2008, TVO was informed by the International Chamber of Commerce (ICC) that the supplier had filed a request for arbitration concerning the delay at OL3 and the ensuing costs incurred. The supplier's monetary claim is approximately EUR 1 billion. About one half of the claimed amount relates to alleged additional cost on account of the delay. The remainder relates to milestone payments pursuant to the OL3 Plant Contract that in TVO's opinion had not yet become payable. TVO has considered and found the claim by the supplier to be without merit.

In April 2009, TVO submitted to ICC its answer and counterclaim due to the supplier's request for arbitration filed with ICC in December 2008 concerning the delay at OL3 and the ensuing costs incurred. TVO's counterclaim in money is approximately EUR 1.4 billion.

TVO is also involved in another ICC arbitration proceeding under the ICC rules concerning the costs of a technically resolved issue in connection with the construction work at OL3. The amount is minor in the context of the value of the project.

Arbitration proceedings may continue for several years.

No receivables or provisions have been recorded as a result of the arbitration proceedings.

Group Personnel

Group personnel numbered 813 at the end of the period under review (31 December 2008: 783, 30 September 2008: 796). The number of permanent employees at the end of the period under review was 729 (31 December 2008: 715, 30 September 2008: 718).

The number of people hired on a permanent basis was 29 (61) during the period under review. 15 (25) permanent employees left the Group, 8 (5) of them retired.

Changes in the Group Management

The following appointments have been made in the Group Management: Anna Lehtiranta has been appointed as Senior Vice President, Corporate Relations and

Anneli Nikula as Senior Adviser as of 11 May 2009, Risto Siilos as Senior Vice President, Corporate Resources as of 1 July 2009 and Olli-Pekka Luhta as Manager, OL4 Project as of 1 July 2009.

In the same connection, Reijo Sundell has been appointed as President, Posiva Oy.

Annual General Meeting

TVO's Annual General Meeting was held on 30 March 2009. The AGM approved the financial statement for the year 2008, confirmed the consolidated income statement and balance sheet and discharged the members of the Board of Directors and the President and CEO from liability.

Mr. Jukka Hakkila was elected as a new member of the Board of Directors to succeed Mr. Esa Tirkkonen. The other Board members were re-elected. At its organisation meeting held on the same day as the AGM, The Board of Directors elected Mr. Timo Rajala as Chairman and Mr. Tapio Kuula as Deputy Chairman.

Group's Financial Performance

The consolidated turnover for the period under review was EUR 226.1 (185.2) million. The amount of electricity delivered to shareholders was 11,146 (10,971) GWh.

The consolidated profit/loss was EUR -30.4 (-27.3) million. The adjusted consolidated profit/loss EUR -16.0 (-32.7) million differs from this in respect of the valuation of non-hedge accounted derivative financial instruments (see Key Figures).

Group's Financing and Liquidity

The Group's financial situation has developed as planned. Liquidity position was still exceptionally high due to the EUR 750 million bond issued in June 2009.

The Company's interest-bearing liabilities (non-current and current) totalled EUR 2,557.3 (1,886.2) million at the end of the period under review excluding the loan from the Finnish State Nuclear Waste Management Fund, relent to shareholders. During the period under review, TVO raised a total of EUR 1,112.7 (650.7) million in non-current liabilities, while repayments amounted to EUR 408.7 (53.5) million. The loan from the Finnish State Nuclear Waste Management Fund was increased by EUR 55.1 (47.7) million. The OL3 project's share of financing costs has been capitalised in the balance sheet.

TVO uses its right to borrow funds back from the Finnish State Nuclear Waste Management Fund within the framework of legal regulations. The amount of the loan is EUR 750.9 (695.8) million and it is included in interest-bearing liabilities.

In June, TVO established a 2 billion Euro Medium Term Note Programme (EMTN), which is listed on the Luxembourg Stock Exchange. The Company issued a EUR 750 million seven-year bond under the programme. The bond carries an annual coupon of 6%. Both the bond and the programme are rated A– (stable outlook) by Fitch Ratings (Fitch). The proceeds of the offering will be used for general corporate purposes. In addition, the company issued a NOK 550 million and another SEK 650 million private placement loan under the EMTN Programme.

Both the Japan Credit Rating Agency (JCR) and Fitch confirmed their credit ratings for TVO at their previous levels. The JCR rating was confirmed at AA Flat in January and the Fitch long-term credit rating at A– and short-term credit rating at F2 in June. The outlook was assessed as being stable.

The Annual General Meeting on 30 March 2009 decided to raise the company share capital by EUR 100.0 million by issuing 94,813,692 new B shares amounting to EUR 100.0 million. The subscription price shall be paid in 2009 at a date decided by the Board of Directors. The increase in share capital is based on the OL3 financing plan, according to which the equity required by investment accrues as the project proceeds.

On 30 March 2009, TVO's B series shareholders committed to provide a EUR 300.0 million subordinated shareholder's loan to TVO. The loan has not been drawn.

Auditing

This Interim Report is unaudited.

Risks and Uncertainty Factors in the Near Future

The major risks and uncertainty factors in TVO's operations are to be found in the 2008 Annual Report on page 15.

The change in market interest rates will have an impact on the consolidated profit/loss for the period through the change in fair value of financial instruments.

During the period under review, no remarkable new risks connected with the Company's operations have arisen.

Assessment of Year-end Developments

With the preconditions being good, production at the Olkiluoto nuclear power plant is expected to continue in the manner of the previous year.

TVO will continue cooperation with the supplier in the implementation of the OL3 nuclear power plant unit.

The decision in principle phase and planning of the resources and activities of OL4 project will continue.

TVO will employ the capacity at the Meri-Pori coal-fired power plant in line with the previous principles.

Events After the Period Under Review

Based on the schedule data in the progress report submitted by the supplier after the period under review TVO estimates that the completion of the OL3 plant unit may be postponed further than the previously informed June 2012.

However, the supplier has not confirmed any change to the previously submitted schedule of the completion of the OL3 plant unit.

There are no other material events or changes after the end of the interim report period that need reporting.

16 October 2009

Teollisuuden Voima Oyj Board of Directors

Key Figures

| TVO GROUP (IFRS) (€ million) | 1.1 30.9.2009 | 1.1 30.9.2008 | 1.1 31.12.2008 |
|--|---------------|---------------|----------------|
| Turnover | 226 | 185 | 257 |
| Profit/loss for the period | -30 | -27 | -53 |
| Investments 1) | 408 | 1 893 | 610 |
| Equity | 870 | 898 | 823 |
| Non-current and current interest-bearing liabilities | | | |
| (excluding loan from VYR) 2) | 2 627 | 1 893 | 2 005 |
| Loans from equity holders of the company (included in the former) 3) | 179 | 179 | 179 |
| Loan from VYR 2) | 751 | 696 | 696 |
| Provision related to nuclear waste management | 619 | 590 | 600 |
| Balance sheet total | 5 056 | 4 256 | 4 299 |
| Equity ratio % 4) | 28,5 | 36,3 | 33,4 |
| Average number of personnel | 844 | 819 | 812 |

¹⁾ Acquisitions of property, plant and equipment, intangible assets and shares are based on gross investments. ²⁾ The Finnish State Nuclear Waste Management Fund (VYR).

=100 x equity + loans from equity holders of the company balance sheet total - provision related to nuclear waste management - loan from the Finnish State Nuclear Waste Management Fund

| CONSOLIDATED ADJUSTED PROFIT/LOSS (€ million) | 1.1 30.9.2009 | 1.1 30.9.2008 | 1.1 31.12.2008 |
|--|---------------|---------------|----------------|
| Profit/loss for the period (IFRS) | -30 | -27 | -53 |
| The impact of the nuclear waste management obligation 1) (profit -/loss +) | 0 | 1 | -1 |
| The impact of financial instruments 2) (profit -/loss +) | 14 | -7 | 16 |
| The impact of associated company sold (FAS) (profit-/loss +) | 0 | 0 | 1 |
| Profit/loss for the period before appropriations | -16 | -33 | -37 |
| Sales profit of associated company sold | 0 | 0 | -9 |
| Adjusted profit/loss for the period | -16 | -33 | -46 |

 $^{^{1)}}$ Includes profit/loss effects from nuclear waste management according to IFRS standard.

²⁾ Includes effects from financial derivatives hedging future cash-flows where hedge accounting is not applied according to IAS

| TEOLLISUUDEN VOIMA OYJ (FAS) (€ million) | 1.1 30.9.2009 | 1.1 30.9.2008 | 1.1 31.12.2008 |
|--|----------------------|-------------------|----------------|
| Parent company's interim financial statement has been made in accord | ance with the Finnis | h Accounting Star | ndards (FAS). |
| Turnover | 219 | 178 | 245 |
| Fuel costs | 45 | 36 | 56 |
| Nuclear waste management costs | 48 | 40 | 56 |
| Other income and expenses related to electricity production | 94 | 89 | 109 |
| Capital expenditure (depreciation and financial income and expenses) | 49 | 46 | 61 |
| Profit/loss before appropriations | -17 | -33 | -37 |
| Investments 1) | 362 | 488 | 600 |
| Equity | 713 | 604 | 613 |
| Appropriations | 158 | 188 | 175 |
| Non-current and current interest-bearing liabilities | | | |
| (excluding loan from VYR) 2) | 2 557 | 1 886 | 1 960 |
| Loans from equity holders of the company (included in the former) 3) | 179 | 179 | 179 |
| Loan from VYR 2) | 751 | 696 | 696 |
| Balance sheet total | 4 368 | 3 553 | 3 617 |
| Equity ratio % ⁴⁾ | 29,0 | 34,0 | 33,1 |
| Average number of personnel | 838 | 813 | 806 |

 $^{^{1)}}$ Acquisitions of tangible and intangible assets and shares are based on gross investments. $^{2)}$ The Finnish State Nuclear Waste Management Fund (VYR).

equity + appropriations + loans from equity holders

 $^{\mathrm{4)}}$ Equity ratio %

=100 x of the company balance sheet total - loan from the Finnish State Nuclear Waste Management Fund

ELECTRICITY DELIVERED TO EQUITY HOLDERS OF THE

| COMPANY (GWh) | 1.1 30.9.2009 | 1.1 30.9.2008 | 1.1 31.12.2008 |
|------------------|---------------|---------------|----------------|
| Nuclear power | 10 606 | 10 534 | 14 327 |
| Coal-fired power | 540 | 437 | 817 |
| Total | 11 146 | 10 971 | 15 144 |

³⁾ Subordinated loans.

⁴⁾ Equity ratio %

³⁾ Subordinated loans.

CONSOLIDATED FINANCIAL STATEMENT IN BRIEF AND NOTES

Consolidated Income Statement

| 1 000 € | 1.1 30.9.2009 | 1.1 30.9.2008 1. | 1 31.12.2008 |
|---|---------------|------------------|--------------|
| Turnover | 226 146 | 185 165 | 257 275 |
| Work performed for own purposes | 7 888 | 7 639 | 10 390 |
| Other income | 6 104 | 6 044 | 16 688 |
| Materials and services | -96 446 | -92 881 | -131 841 |
| Personnel expenses | -42 331 | -40 670 | -55 704 |
| Depreciation and impairment charges | -39 493 | -38 522 | -51 452 |
| Other expenses | -59 288 | -54 891 | -74 055 |
| Operating profit/loss | 2 580 | -28 116 | -28 699 |
| Share of the associated company's profit/loss | 0 | 435 | 751 |
| Finance income | 40 440 | 80 704 | 84 497 |
| Finance expenses | -73 454 | -80 345 | -109 678 |
| Total finance income and expenses | -33 014 | 359 | -25 181 |
| Profit/loss before income tax | -30 434 | -27 322 | -53 129 |
| Income taxes | -4 | -5 | -4 |
| Profit/loss for the period | -30 438 | -27 327 | -53 133 |
| | | | |
| Profit/loss for the period attributable to: | | | |
| Equity holders of the company | -30 438 | -27 327 | -53 133 |

Consolidated Statement of Comprehensive Income

| 1 000 € | 1.1 30.9.2009 | 1.1 30.9.2008 1.1 | 1 31.12.2008 |
|--|---------------|-------------------|--------------|
| Profit/loss for the period | -30 438 | -27 327 | -53 133 |
| Other comprehensive items | | | |
| Changes in fair values of the available-for-sale investments | 2 432 | -742 | -3 073 |
| Cash flow hedges | -24 569 | 7 878 | -39 199 |
| Total other comprehensive profit/loss items | -22 137 | 7 136 | -42 272 |
| Total comprehensive profit/loss for the period | -52 575 | -20 191 | -95 405 |
| Total comprehensive profit/loss for the period attributa | ble to: | | |
| Equity holders of the company | -52 575 | -20 191 | -95 405 |

TVO GROUP

Consolidated Statement of Financial Position

| 1 000 € | 30.9.2009 | 30.9.2008 | 31.12.2008 |
|---|----------------------------|---------------------------|----------------------------|
| Assets | | | |
| Non-current assets | | | |
| Property, plant and equipment | 2 848 587 | 2 384 417 | 2 484 603 |
| Intangible assets | 14 854 | 18 788 | 21 787 |
| Loans and other receivables | 756 746 | 701 119 | 700 890 |
| Investments in associates and joint ventures | 1 009 | 2 730 | 1 009 |
| Investments in shares | 12 288 | 11 364 | 9 855 |
| Derivative financial instruments | 359 | 17 168 | 4 883 |
| Share in the Finnish State Nuclear Waste Management Fund | 619 376 | 589 730 | 599 789 |
| Total non-current assets | 4 253 219 | 3 725 316 | 3 822 816 |
| Current assets | | | |
| Inventories | 204 886 | 187 625 | 181 272 |
| Trade and other receivables | 169 351 | 169 799 | 89 119 |
| Derivative financial instruments | 238 | 22 931 | 3 091 |
| Fund units | 0 | 75 823 | 0 |
| Cash and cash equivalents | 428 190 | 74 533 | 202 694 |
| Total current assets | 802 665 | 530 711 | 476 176 |
| Total assets | 5 055 884 | 4 256 027 | 4 298 992 |
| | | | |
| Equity and liabilities | | | |
| Capital and reserves attributable to equity holders of the o | company | | |
| Share capital | 361 692 | 266 092 | 361 692 |
| Share issue | 100 000 | 95 600 | 0 |
| Share premium reserve and statutory reserve | 242 383 | 242 383 | 242 383 |
| Fair value and other reserves | -55 066 | 16 479 | -32 929 |
| Retained earnings | 221 246 | 277 490 | 251 684 |
| Total equity | 870 255 | 898 044 | 822 830 |
| Liabilities | | | |
| Non-current liabilities | | | |
| Provision related to nuclear waste management | 619 376 | 589 730 | 599 789 |
| Loans from equity holders of the company | 179 300 | 179 300 | 179 300 |
| Loan from the Finnish State Nuclear Waste Management | 750 900 | 695 775 | 695 775 |
| Bonds | 868 308 | 0 | 0 |
| Other financial liabilities | 1 022 350 | 1 280 145 | 1 321 687 |
| Derivative financial instruments Total non-current liabilities | 53 075 3 493 309 | 8 749 2 753 699 | 43 982 2 840 533 |
| rotal from our one maximuo | 5 -35 569 | £ 100 033 | 2 070 000 |
| Current liabilities | | | |
| Provisions | 0 | 1 020 | 365 |
| Current financial liabilities | 471 021 | 421 606 | 451 455 |
| Derivative financial instruments | 32 625 | 3 335 | 8 910 |
| Advance payments received | 36 605 | 29 031 | 18 621 |
| Trade payables | 40 276 | 38 258 | 15 421 |
| Other current liabilities | 111 793 | 111 034 | 140 857 |
| Total current liabilities | 692 320 | 604 284 | 635 629 |
| Total liabilities | 4 185 629 | 3 357 983 | 3 476 162 |
| Total equity and liabilities | 5 055 884 | 4 256 027 | 4 298 992 |

Consolidated Statement of Changes in Equity

| | Share | Share | Share premium reserve and statutory | Fair value and other | Retained | Attributable to equity holders of the | |
|---|---------|--------|-------------------------------------|----------------------|----------|---------------------------------------|--------------|
| 1 000 € | capital | issue | reserves | reserves | earnings | company | Total equity |
| Equity 1.1.2008 | 266 092 | 95 600 | 242 383 | 9 343 | 304 817 | 918 235 | 918 235 |
| Total comprehensive income for the period | | | | 7 136 | -27 327 | -20 191 | -20 191 |
| Equity 30.9.2008 | 266 092 | 95 600 | 242 383 | 16 479 | 277 490 | 898 044 | 898 044 |

| | Share | Share | Share premium reserve and statutory | Fair value and other | Retained | Attributable to equity holders of the | |
|---|---------|---------|-------------------------------------|----------------------|----------|---------------------------------------|--------------|
| 1 000 € | capital | issue | reserves | reserves | earnings | company | Total equity |
| Equity 1.1.2009 | 361 692 | 0 | 242 383 | -32 929 | 251 684 | 822 830 | 822 830 |
| Share issue | | 100 000 | | | | 100 000 | 100 000 |
| Total comprehensive income for the period | | | | -22 137 | -30 438 | -52 575 | -52 575 |
| Equity 30.9.2009 | 361 692 | 100 000 | 242 383 | -55 066 | 221 246 | 870 255 | 870 255 |

TVO GROUP

Consolidated Statement of Cash Flows

| 1 000 € | 30.9.2009 | 30.9.2008 | 31.12.2008 |
|---|---------------|-----------|---------------|
| Operating activities | | | |
| Profit/loss for the period | -30 437 | -27 327 | -53 133 |
| Adjustments: | | | |
| Income tax expenses | 4 | 5 | 4 |
| Finance income and expenses | 33 014 | -361 | 25 181 |
| Depreciation and impairment charges | 39 493 | 38 522 | 51 452 |
| Share of the associated company's profit/loss | 0 | -434 | -751 |
| Other non-cash flow income and expenses | -9 007 | 2 419 | -956 |
| Sales profit/loss of property, plant and equipment and shares | -124 | -288 | -8 686 |
| Change in working capital: | | | |
| Increase (-) or decrease (+) in non-interest-bearing receivables | -45 065 | -6 366 | -11 512 |
| Increase (-) or decrease (+) in inventories | -23 614 | -27 887 | -21 533 |
| Increase (+) or decrease (-) in short-term non-interest-bearing liabilities | 40 422 | 54 359 | 32 761 |
| Interest paid and other finance expenses | -42 206 | -26 884 | -33 294 |
| Dividends received | 511 | 773 | 1 190 |
| Interest received | 37 386 | 26 069 | 27 570 |
| Taxes paid | -4 | -5 | -1 |
| Cash flow from operating activities | 373 | 32 595 | 8 292 |
| Investing activities | | | |
| Acquisition of property, plant and equipment | -368 108 | -480 658 | -579 070 |
| Proceeds from sale of property, plant and equipment | 16 | 146 | 146 |
| Acquisition of intangible assets | -4 730 | -7 789 | -11 138 |
| Proceeds from sale of intangible assets | 2 | 3 | 3 |
| Acquisition of shares | -4 | -180 | -180 |
| Proceeds from sale of shares | 198 | 530 | 10 578 |
| Loan receivables granted | -55 125 | -48 174 | -48 259 |
| Repayments of loans granted | 0 | 0 | 311 |
| Cash flow from investing activities | -427 751 | -536 122 | -627 609 |
| Financing activities | | | |
| Financing activities Share issue | 0 | 0 | 95 600 |
| Withdrawals of long-term loans | 1 167 798 | 698 390 | 848 389 |
| | -408 742 | -53 476 | -66 951 |
| Repayment of long-tems loans Increase (-) or decrease (+) in interest-bearing receivables | -406 742 0 | -55 476 | -00 931 41 |
| () | | | |
| Increase (+) or decrease (-) in current financial liabilities | -106 182 | -73 278 | -136 493 |
| Cash flow from financing activities | 652 874 | 571 636 | 740 586 |
| Change in cash and cash equivalents | 225 496 | 68 109 | 121 269 |
| Cash and cash equivalents at the beginning of period | 202 694 | 81 498 | 81 498 |
| Changes in fair value in fund units | 0 | 749 | -73 |
| Cash and cash equivalents at the end of period | 428 190 | 150 356 | 202 694 |

Notes to the Interim Report

ACCOUNTING POLICIES

The interim financial statements have been prepared in accordance with IAS 34 Interim Financial Reporting -standard. The accounting policies adopted are consistent with those of the Group's annual financial statements for the year ended on 31 December 2008, with the exception of the following changes:

-IAS 1 (revised), Presentation of Financial Statements

The revised standard mainly changes the terminology and presentation of the income statement and the statement of changes in equity. The standard requires to separate changes in equity of an entity arising from transactions with owners from other changes in equity. The adoption of the standard had no impact on TVO's reported results or financial position.

-IAS 23 (amendment), Borrowing Costs

The amendment standard requires an entity to capitalise borrowing costs directly attributable to the acquisition, construction or production of a qualifying assets as part of the cost of that asset. TVO has applied the amendment standard to qualifying assets for which capitalisation of borrowing costs commencing on or after 1 January 2009. The change did not have a material effect on Q1-Q3 2009 reported results or financial position.

-IFRS 8, Operating Segments

The standard replaces the IAS 14 standard. According to IFRS 8 the segment information has to be done through "the management's eye" and based on the management's internal reporting. TVO has applied IFRS 8 commencing on or after 1 January 2009. TVO has two reportable segments; nuclear power and coal-fired power.

Other new standards and interpretations effective for financial periods beginning on 1 January 2009 have not had any effect on the reported consolidated interim financial statements:

- -Amendments to IAS 32, Financial Instruments: Presentation and IAS 1, Presentation of Financial Statements -Puttable Financial Instruments and Obligations Arising on Liquidation
- -Amendment to IFRS 2, Share-based Payment
- -IFRIC 11, IFRS 2 Group and Treasury Share Transactions
- -IFRIC 13, Customer Loyalty Programmes
- -IFRIC 14, IAS 19 The Limit on a Defined Benefit Asset, Minimum Funding Requirements and their Interaction
- -IFRIC 12, Service Concession Arrangements
- -IFRIC 16, Hedges of a Net Investment in A Foreign Operation
- -IFRIC 15, Agreements for the Construction of Real Estate

CRITICAL ACCOUNTING ESTIMATES AND JUDGEMENTS

The preparation of Interim Report requires management to make judgements, estimates and assumptions that affect the reported amounts of assets and liabilities, income and expense. Annual results, that will occur, may differ from these estimates. The significant judgements made by management in applying the Group's accounting policies and the key sources of estimation uncertainty were the same as those applied to the annual financial statements as for the year ended on 31 December 2008.

Power plant unit OL3 under construction

OL3 is a power plant unit under construction that has been ordered under a turnkey principle. According to an announcement of the OL3 turnkey supplier, the delivery will be delayed until June 2012 from the original schedule according to which the power plant unit should have been in production as of 30 April 2009. In compliance with the supply contract the company is entitled to compensation in case the delay is due to the supplier. Additionally, because of the delay the company has incurred and will incur direct and indirect expenses for which the company on the basis of the supply contract has claimed for compensation. In its Financial Statement and Interim Report the company handles liquidated damages and compensation receivables and the supplier's claims related to the delay as one entity. Since the financial result of the arbitration procedure currently in progress regarding the delay cannot be reliably estimated, no receivables or liabilities as required by IAS 37 have been booked.

No reserves have been booked for the supplier's claims and arbitration procedures as the claims have been considered and found to be groundless.

All the realised costs of the OL3 project that can be recognised in cost of the asset have been booked as property, plant and equipment on the Group balance sheet.

SEGMENT REPORTING

Segment structure in TVO

TVO Group has adopted IFRS 8 Operating Segment -standard as of 1 January 2009. The Board of Directors has been defined as the chief operation decision maker. The Group has two reportable segments; nuclear power and coal-fired power.

Nuclear power segment produces electricity at two nuclear power plant units, Olkiluoto 1 and Olkiluoto 2 (OL1 and OL2), at Olkiluoto. A new unit, Olkiluoto 3 (OL3), is under construction at Olkiluoto. The subsidiaries of TVO, TVO Nuclear Services Oy (TVONS), Olkiluodon Vesi Oy and Perusvoima Oy, of which operation is related to nuclear power, are also included in the nuclear power segment.

Coal-fired power segment produces electricity by TVO share at the Meri-Pori coal-fired power plant.

Segment calculation principles

TVO Group discloses in the segment information turnover, profit/loss for the year and assets.

The chief operation decision maker follows reporting according to Finnish Accounting Standards (FAS). Adjustments made under IFRS accounting policies will be followed in group level.

TURNOVER FROM EXTERNAL CUSTOMERS BY SEGMENT

| 1 000 € | 30.9.2009 | 30.9.2008 | 31.12.2008 |
|------------------|-----------|-----------|------------|
| Nuclear power | 197 171 | 161 046 | 218 393 |
| Coal-fired power | 28 975 | 24 119 | 38 882 |
| Total | 226 146 | 185 165 | 257 275 |

PROFIT/LOSS FOR THE PERIOD BY SEGMENT

| 1 000 € | 30.9.2009 | 30.9.2008 | 31.12.2008 |
|---|-----------|-----------|------------|
| Nuclear power | -12 927 | -29 515 | -31 618 |
| Coal-fired power | -3 089 | -3 218 | -5 761 |
| Profit/loss before appropriations (FAS) | -16 016 | -32 733 | -37 379 |
| The impact of the nuclear waste management obligation | -287 | -793 | 746 |
| The impact of financial instruments | -14 135 | 6 199 | -15 594 |
| Other IFRS adjustments | 0 | 0 | -906 |
| Total (IFRS) | -30 438 | -27 327 | -53 133 |

ASSETS BY SEGMENT

| 1 000 € | 30.9.2009 | 30.9.2008 | 31.12.2008 |
|---|-----------|-----------|------------|
| Nuclear power | 4 256 966 | 3 431 611 | 3 494 957 |
| Coal-fired power | 111 762 | 122 264 | 123 503 |
| Total (FAS) | 4 368 728 | 3 553 875 | 3 618 460 |
| The impact of the nuclear waste management obligation | 692 120 | 661 221 | 672 819 |
| The impact of financial instruments | -15 762 | 28 490 | -967 |
| Other IFRS adjustments | 10 798 | 12 441 | 8 680 |
| Total (IFRS) | 5 055 884 | 4 256 027 | 4 298 992 |

TVO GROUP

CHANGES IN PROPERTY, PLANT AND EQUIPMENT

| 1 000 € | 30.9.2009 | 30.9.2008 | 31.12.2008 |
|---|-----------|-----------|------------|
| Opening net book amount | 2 484 603 | 1 937 015 | 1 937 015 |
| Increase | 403 305 | 485 532 | 598 416 |
| Decrease | -916 | -4 874 | -5 231 |
| Depreciation and impairment charges | -38 450 | -37 472 | -50 051 |
| Accumulated depreciation from deduction | 45 | 4 216 | 4 454 |
| Closing net book amount | 2 848 587 | 2 384 417 | 2 484 603 |

CHANGES IN INTANGIBLE ASSETS

| 1 000 € | 30.9.2009 | 30.9.2008 | 31.12.2008 |
|-------------------------------------|-----------|-----------|------------|
| Opening net book amount | 21 787 | 12 125 | 12 125 |
| Increase | 4 730 | 7 789 | 11 139 |
| Decrease | -10 620 | -76 | -76 |
| Depreciation and impairment charges | -1 043 | -1 050 | -1 401 |
| Closing net book amount | 14 854 | 18 788 | 21 787 |

FINANCIAL RISK MANAGEMENT

The Group's Finance Policy and the objective of financial risk management are the same as those applied to the annual financial statement as for the year ended 31 December 2008.

DERIVATIVE FINANCIAL INSTRUMENTS

Nominal values of the derivative financial agreements

| 1 000 € | 30.9.2009 | 30.9.2008 31.12.200 | | |
|------------------------------------|-----------|---------------------|-----------|--|
| Interest rate option agreements | | | | |
| Purchased | 810 000 | 1 320 000 | 1 290 000 | |
| Written | 810 000 | 1 320 000 | 1 290 000 | |
| Interest rate swaps | 1 448 446 | 1 570 000 | 1 578 446 | |
| Forward foreign exchange contracts | 133 779 | 149 064 | 146 956 | |
| Foreign exchange options | | 14 492 | | |
| Total | 3 202 225 | 4 373 556 | 4 305 402 | |

| Fair values of the derivative financial agreements | | | 30.9.2009 | | | 30.9.2008 | | 3 | 1.12.2008 |
|---|----------|----------|-----------|----------|----------|-----------|----------|----------|-----------|
| 1 000 € | Positive | Negative | Total | Positive | Negative | Total | Positive | Negative | Total |
| Interest rate option agreements (non-hedge accounted) | | | | | | | | | |
| Purchased | 178 | | 178 | 10 165 | | 10 165 | 1 914 | | 1 914 |
| Written | | -10 575 | -10 575 | | -455 | -455 | | -4 841 | -4 841 |
| Interest rate swaps (hedge accounted) | | -48 279 | -48 279 | 14 754 | -6 833 | 7 921 | | -42 339 | -42 339 |
| Interest rate swaps (non-hedge accounted) | | -20 465 | -20 465 | 12 593 | | 12 593 | 1 150 | -1 380 | -230 |
| Forward foreign exchange contracts (hedge accounted) | 419 | -6 381 | -5 962 | 2 494 | -4 796 | -2 302 | 4 911 | -4 333 | 578 |
| Foreign exchange options (non-hedge accounted) | | | 0 | 93 | | 93 | | | 0 |
| Total | 597 | -85 700 | -85 103 | 40 099 | -12 084 | 28 015 | 7 975 | -52 893 | -44 918 |

BONDS

During the second quarter TVO issued a EUR 750 million Eurobond under the 2 billion Euro Medium Term Note Programme. The bond matures in 2016 and carries an annual coupon of 6%. During the third quarter TVO issued two Private Placements under the Euro Medium Term Note Programme. Both NOK 550 million and SEK 650 million Private Placements (in total EUR 126.8 million) mature in 2017. The proceeds will be used for general financing purposes of the company.

ASSETS AND PROVISION RELATED TO NUCLEAR WASTE MANAGEMENT OBLIGATION

The balance sheet contains assets and liabilities concerning the nuclear waste management obligation

| 1 000 € | 30.9.2009 | 30.9.2008 | 31.12.2008 |
|---|-----------|-----------|------------|
| The carrying value of TVO's share in the Finnish State Nuclear Waste Management | | | |
| Fund (non-current assets) | 619 376 | 589 730 | 599 789 |
| Provision related to nuclear waste management (non-current liabilities) | 619 376 | 589 730 | 599 789 |

TVO's legal liability as stated in the Nuclear Energy Act and the company's share in the Finnish State Nuclear Waste Management Fund

| 1 000 € | 30.9.2009 | 30.9.2008 | 31.12.2008 |
|--|-----------|-----------|------------|
| Liability for nuclear waste management according to the Nuclear Energy Act | 1 137 600 | 1 079 800 | 1 137 600 |
| TVO's funding target obligation 2009 (2008) to the Finnish State Nuclear Waste | | | |
| Management Fund | 1 001 200 | 927 700 | 1 001 200 |
| TVO's share in the Finnish State Nuclear Waste Management Fund | 1 001 200 | 927 700 | 968 551 |
| Difference between the liability and TVO's share of the fund | 136 400 | 152 100 | 169 049 |

The cost of decommissioning of the power plant and disposal of spent fuel are covered by the provisions related to the nuclear waste management obligation. An updated cost estimate is done every year and an updated technical plan is made every third year.

TVO contributes funds to the Finnish State Nuclear Waste Management Fund to cover future obligations based on the legal liability calculated according to the Nuclear Energy Act. During this interim reporting time TVO has paid to the Finnish State Nuclear Waste Management Fund EUR 32.6 million which has been decided by the supervising authority (Ministry of Employment and the Economy). TVO's share in the Finnish Nuclear Waste Management Fund on 30 September 2009 is EUR 1001.2 million. The carrying amount in the balance sheet is EUR 619.4 million. The difference is due to the fact that IFRIC 5 limits the carrying amount of TVO's interest in the Finnish State Nuclear Waste Management Fund to the amount of the related liability since TVO does not have control over the Finnish State Nuclear Waste Management Fund.

In 2007 by virtue of section 46 of the Nuclear Energy Act the Council of State accepted TVO's petition to reduce the funding target obligation for the years 2008 - 2012. TVO has issued the State the shareholders' guarantees as security for the unfunded legal liability. The security also covers unexpected events as determined in the Nuclear Energy Act. The guarantees are included in the nuclear waste management obligations, and are to be found in note Obligations and other commitments.

OBLIGATIONS AND OTHER COMMITMENTS

Pledged promissory notes and financial guarantees

| €million | 30.9.2009 | 30.9.2008 | 31.12.2008 |
|---|-----------|-----------|------------|
| Pledged promissory notes to the Finnish State Nuclear Waste Management Fund | 751 | 696 | 696 |
| Guarantees given by shareholders related to the nuclear waste management obligation | 254 | 265 | 265 |

Investment commitments

| €million | 30.9.2009 | 30.9.2008 | 31.12.2008 |
|-------------------------|-----------|-----------|------------|
| Investment commitments: | | | |
| OL1 and OL2 | 75 | 95 | 89 |
| OL3 | 1 039 | 1 178 | 1 174 |
| Total | 1 114 | 1 273 | 1 263 |

Pending Court Cases and Disputes

Pending Court Cases and Disputes are to be found in page 6.